Donor parental determination for breeding the RD41 rice cultivar to improve bacterial blight resistance

Torsakoon Sontornkarun¹, Sompong Chankaew¹, and Jirawat Sanitchon^{1*}

ABSTRACT: Bacterial blight (BB) caused by *Xanthomonas oryzae* pv. Oryzae (*Xoo*) is one of the most critical rice diseases in Southeast Asia. RD41 is one of the most popular rice varieties in Thailand's irrigation areas due to its early maturity and high productivity. However, it is highly susceptible to BB. To improve RD41's BB resistance, an experimental breeding program was conducted, in which ten rice varieties, five Thai recommended, three newly introduced varieties and two susceptible check were evaluated in order to identify a parental variety. Three *Xoo* isolates collected from Thailand's Northeast region were selected for artificial inoculation. Lesion length was observed at five days after inoculation (DAI). IR62266, one of the newly introduced varieties, was resistant to all *Xoo* isolates, and was greatest in broad-spectrum resistance (BSR); whereas the Thai varieties SPR1, SPR60, and SPR90 were susceptible with 0.00 BSR. KDML105, the susceptibility check variety demonstrated a high percentage severity (85%), whereas IR62266 was 35.5% at 9 DAI. Likewise, the areas under the disease development progress curve (AUDPC) was low for most of the proposed varieties. To confirm resistance, the F_2 population from a cross of RD41 X IR62266 illustrated a ratio of single dominant resistance. IR62266 has proven to have a high potential as a donor parent for breeding programs in which to achieve successful BB resistance.

Keywords: early maturity rice, disease resistance, backcross breeding.

Introduction

Rice is a staple food for nearly half of the world's population (Thomas and Dobermann, 2002). Its production increases yearly (0.67 percent per year) to meet the enhanced demand of an ever-increasing population (Prasad et al., 2017). In Thailand, rice is major food crop which occupies 11.53 million hectare of total planted area, that generated 4,358 million Baht in export value in 2018 (Office of Agricultural Economics, 2019). The Northeast region of Thailand is the largest agricultural sector representing 63.10 % of Thailand's total rice cultivation area. However, the rice yield in this area (354 kg/rai) is lower than that of Thailand's Central region (3.9 ton/ha), particularly the second rice crop, due to the poor resource base, such as infertile and sandy soil, the limited availability of surface water (Limpinuntana et al., 1982), the undulating terrain, and limited irrigation (Tuyet and Patrick, 2018);

which can lead to drought stress, particularly in the second crops. Therefore, high yielding varieties with a short-duration to harvest must be utilized to increase yield productivity amid irrigation limitations. The RD41 rice variety has become popular due to high productivity, as well as its early maturity with 105 days to harvest, making it one of the best choices for second rice production in the Northeast region. However, the RD41 is susceptible to bacterial leaf blight (BB) (Rice Thailand, 2016) caused by Xanthomonas oryzae pv. Oryzae (Xoo), which is the most destructive disease affecting rice production and was first found in 1884 in Fukuoka, Japan (Ou, 1985). In Asia, it reduces grain quality, as well as up to fifty percent of total crop yield (Noh et al., 2007), while in Thailand BB disease has spread to many rice growing regions, especially in irrigated and rainfed lowland ecosystems (Mew, 1987)

Received November 21, 2019

Accepted April 10, 2020

¹ Department of Agronomy, Faculty of Agriculture, Khon Kaen University, Khon Kaen, 40002, Thailand *Corresponding author's email: jirawat@kku.ac.th

To sustain productivity and prevent the outbreak of pathogens, the introgression of BB resistant genes into the RD41 through breeding programs is one possibility. However, a successful breeding program requires the determination of a genetic source of resistance. To date, more than 40 resistance genes have been identified, some of which have also been characterized (Nino-Liu et al., 2006; Verdier et al., 2011; Bhasin et al., 2012; Zhang et al., 2015; Kim et al., 2015). Most of the genes were found in Asian rice accessions (Oryzae sativa L.), of which 15 [xa5, xa8, xa13, xa15, xa19, xa20, xa24, xa25, xa26b, xa28, xa31, xa32, xa33, xa34, and xa41(t)] were recessive, whereas the remaining genes were dominant (Chen et al., 2011; Liu et al., 2011; Kim et al., 2015; Hutin et al., 2015). Several of the proposed varieties carrying major resistant genes, such as Xa1, Xa4, xa5, Xa7, xa8, xa13, Xa21, and Xa27; have been used to improve BB resistance in breeding programs (Rao et al., 2002). The xa5 gene, derived from the IR62266 variety, was reported as having broad-spectrum resistance against Xoo in central parts of Thailand (Pattawatang, 2005), as well as numerous Asian Xoo strains (Adhikari et al., 1995). The Xa21 dominant gene, a broad-spectrum BB resistant gene first found in the wild species Oryza longistaminata (Khush et al., 1989), was then introgressed into the IRBB21 variety which proved effective against the Xoo race in Southeast Asia (Ronald, 1997). The Xa4 resistance gene, found to have durable resistance in many commercial rice cultivars and present in 89.68% of Thai rice germplasms, contains cultivars carrying an allele similar to that of the Xa4 resistance line, which demonstrated moderate resistance to at least one isolate test (Sombunjitt et al., 2017). In addition to the proposed varieties, several Thai

recommended varieties for BB resistance were tested and approved under the Thai Ministry of Agriculture and Cooperatives (MOAC), including Suphan Buri 1, Suphan Buri 2, Suphan Buri 60, Suphan Buri 90, and RD31. As most of these varieties were developed from rice containing resistance genes, they may possibly be identified as a genetic source of BB resistance as well.

Our objective in this study was to identify resistant parental lines against the BB pathogen resulting in future RD41 rice cultivars as BB resistance genes for breeding programs within the Northeast region.

Materials and methods

Varietal evaluation for resistance to bacterial blight

The experiment was conducted in a greenhouse at the Agronomy Field Crop Station, Faculty of Agriculture, Khon Kaen University, Khon Kaen, Thailand (16°26'48" N, 102°49'58" E, 167 m), in 2015. The trial was laid out using a completely randomized design (CRD) with four replications. Five Thai recommended varieties (SPR1, SPR2, SPR60, SPR90, and RD31), two susceptible check varieties (RD41 and KDML105) from the Ministry of Agriculture and Cooperatives (MOAC) (Rice Thailand, 2016) and three newly introduced varieties (IRBB5, IRBB21, and IR62266) with well-known resistance to BB (Blair and McCouch, 1997) (Ronald, 1997) from the International Rice Research Institute (IRRI) were evaluated against three Xoo isolates (BB2009-758 and BB2009-348, collected from Ubon Ratchathani; and BB2009-1066, from Udon Thani) as well as a mixture of the three isolates (Table 1).

	Rice g	genotypes		Xoo isolates						
Origin	Name Gene for resistance		Disease phenotype	Isolate	Cultivar isolated from	Province	Year of collection			
IRRI	IRBB5	xa5	Resistant	BB2009-348	NA ²	Ubon Ratchathani	2009			
IRRI	IRBB21	Xa21	Resistant	BB2009-758	KDML105	Ubon Ratchathani	2009			
IRRI	IR62266	xa5	Resistant	BB2009-1066	RD6	Udon Thani	2009			
MOAC ¹	SPR1	Unknow	Resistant							
MOAC	SPR2	Unknow	Resistant							
MOAC	SPR60	Unknow	Resistant							
MOAC	SPR90	Unknow	Resistant							
MOAC	RD31	Unknow	Resistant							
MOAC	KDML105	-	Susceptible							
MOAC	RD41	-	Susceptible	MOAC) The						

Table 1 Rice genotypes tested and Xoo isolates used for inoculation

1/ Minister of Agriculture and Cooperatives (MOAC), Thailand

2/ Indicates that information is not available.

The seeds of the ten varieties were soaked for 24 hours and moistened for three days. The pre-geminated seeds were sown in plastic trays with three plants per replication. Fertilizer (15-15-15) at the rate of 156.25 kg ha⁻¹ was applied at 15 days after sowing (DAS). All isolates were cultured on nutrient agar (NA) at 28-30°C for 72 hours. The cultured bacteria were harvested and diluted by sterile distilled water to obtain a suspension, adjusted to 0.6 of OD_{600} . The uppermost fully expanded leaf of a given individual plant was inoculated through the clipping method (Kauffman et al., 1973) at 21 DAS.

F, Observation for BB Resistance

Among the proposed varieties, IR62266 was used as the donor parent to cross with RD41 as the recurrent parents to develop a BB resistance segregated population. The observation of BB resistance was studied in the F₂ population, which consisted of 562 individual plants. The BB2009-1066 Xoo isolate was used for inoculation via the leaf clipping method. Five days after inoculation, lesion length (LL) was measured and classified. Lesion lengths shorter than 3 cm were deemed resistant, and those longer than 3 cm as susceptible (Chen et al., 2001).

Data assessment

Data were collected five days after inocula-

tion (DAI). The lesion length (LL) was measured from the tip of the clipped surface. Means were calculated and used to classify the resistance reaction using the standards of the International Rice Research Institute (IRRI, 2013): resistant (R), moderately resistant (MR), moderately susceptible (MS), and susceptible (S); based on lesion lengths of 0.1-5 cm, 5-10 cm, 10-15 cm, and greater than 15 cm; respectively.

Disease reactions of bacterial blight were identified by severity index (SI) following the scale of the IRRI (2002), and were calculated through the following formula:

 $SI = \{(a_1N_1 + a_2N_2 + ... + a_nN_n) / (number of$ plants scored x 9) x 100(1)

where, a is the score of each plant; N is the number of plants with a certain score.

The SI data were converted to the area under the disease progress curve (AUDPC) (Madden et al., 2007) through the following formula: (2)

AUDPC =
$$\sum [x_i + x_{i+1})/2] (t_{i+1} - t_i)$$
 (2)

Where x_i represents the disease severity index at the i^{th} observation, N = number of observations, and $t_i = time$ (days) of the *i*th observation.

Broad-spectrum resistance (BSR) was calculated following the method proposed by Ahn, 1994. Variance analysis and mean comparisons were then undertaken following Gomez and Gomez, 1984.

A chi-square test was used for determining the goodness of fit to the expected genetic ratios by using the formula:

Where: O = the observed $X_{i=1}^2 = \frac{(O-E)^2}{E}$ quency and E = the expected frequency.

Results and Discussion

To identify resistant parental lines against the BB pathogen in the Northeast region that can be utilized to develop the RD41 rice cultivar, several varieties; including IR62266 (xa5), IRBB5 (xa5) (Blair and McCouch, 1997), and IRBB21 (Xa21) (Khush et al., 1990) were evaluated together with five Thai recommended varieties that farmers usually cultivate for the prevention of BB disease. Artificial inoculation was performed with three Xoo isolates collected from widespread BB areas in the Northeast region. Five days after inoculation (DAI), disease response was observed by measuring the lesion length (LL) and classified. Kauffman, 1973; initially reported similar occurrences, reporting that disease symptoms first appeared 4-5 DAI in the form of curling near the cut-off portion.

The results showing the lesion lengths of the ten different varieties against four Xoo isolates are presented in Table 2, in which the three isolates, as well as the mixed isolate, were significant. The BB2009-758 showed the most significant damage range of 1.8-12.6 cm. The resistant variety, IRBB5, produced the shortest lesion length of 1.8 cm and was classified as resistant (1.0-5.0 cm.); whereas the SPR1 (Thai recommended variety) resulted in a lesion length of 11.4 cm, similar to that of the two susceptible checks (RD41 and KDML105). Likewise, the BB2009-348 isolate and IRBB5 variety also classified as resistant, whereas all four Thai recommended varieties (SPR1, SPR2, SPR60, and SPR90) proved moderately resistant. Interestingly, the proposed IR62266 variety expressed a strong reaction with 4.3 cm of LL and was also classified as resistant; whereas KDML105, RD41, SPR60, and SPR90 were found to be moderately susceptible, with 10.8, 11.1, 10.1, and 10.4 LL; respectively. These results imply that the newly introduced varieties possess a greater potential against each of the Xoo isolates than the Thai recommended varieties. Although the Thai recommended varieties were designated as BB prone, the pathogens found in Central Thailand's rice growing area are different from those present in the Northeast region (Rice Thailand, 2016). In contrast, the IRBB5 and IR62266 varieties were developed from the same rice cultivar (DZ192) which carries the xa5 gene, known to be an important recessive bacterial blight resistant gene, proven to be effective in several rice breeding programs throughout Asia (Naveed et al., 2010). Our results also demonstrated the high average BSR value of these two varieties. Particularly, the IR62266 variety had highest the highest BSR value of 0.75, while the two susceptible checks, and even the Thai recommended varieties (SPR1, SPR60, SPR90) showed a 0.00 BSR value. The greater resistance of the varieties containing the xa5 gene against multiple Xoo isolates was also reported by Saengchai, 2009; in which the xa5 gene was highly resistant to the most aggressive pathogen testing, producing the broadest spectrum (BSR = 1) of BB resistance against 78 Xoo isolates collected from Thailand's Northeast region. These findings indicate the potential of the xa5 gene as a source of resistance for BB outbreak.

These finding indicated that all varieties carrying xa5 gene is high potential to be resistant source of BB outbreak. Even thought, both of IR62266 and IRBB5 variety can also carry xa5 gene, the BSR of IR62266 is higher than IRBB5 (0.50), indicating that IR62266 is better in resistance against several pathogen than IRBB5. These finding with result reported by Sripakhon (2009) which found that IR62266 was greater resistant against several isolates than IRBB5 variety. This reveled that IR62266 might have additional effect beside xa5 gene Pattawatang (2005) reported the BB resistance of IR62266 was contributed by xa5 gene and additional effect located on chromosome 4. It was concluded that IR62266 variety should be considered than IRBB5 variety for donor determination.

Varieties			Isolates										
	BB2009-758		BB2009-348		BB2009-1066		MIXED		BSR				
	LL (c	:m.)	Reaction	LL (cm.)	Reaction	LL (em.)	Reaction	LL (c	m.)	Reaction	
SPR1	11.4	а	MS	9.4	abc	MR	8.8	abc	MR	6.7	bc	MR	0.00
SPR2	4.4	de	R	5.2	cd	MR	8.1	bcd	MR	8.3	ab	MR	0.25
SPR60	10.6	ab	MS	5.9	bcd	MR	10.1	ab	MS	8.6	ab	MR	0.00
SPR90	8	bc	MR	5.8	bcd	MS	10.4	ab	MS	6.5	bc	MR	0.00
RD31	4.1	de	R	4.6	d	R	6.4	cde	MR	7.8	ab	MR	0.50
IR62266	3.3	de	R	5.1	d	MR	4.3	e	R	4.3	с	R	0.75
IRBB21	5.2	cd	MR	6.9	bcd	MR	5.7	de	MR	7.3	b	MR	0.00
IRBB5	1.8	e	R	4.3	d	R	8.4	bcd	MR	6.3	bc	MR	0.50
KDML105	10.4	ab	MS	9.9	ab	MR	10.8	ab	MS	10.6	а	MS	0.00
RD41	12.6	а	MS	8.5	abcd	MR	11.1	а	MS	7.6	ab	MR	0.00
F-Test	**			*			**			*			
C.V. (%)	32.9			42.01			22.37			28.01			

Table 2 Mean comparisons of lesion lengths and reactions of ten varieties in response to the Xoo isolates

** = significant at 0.01 level * = significant at 0.05 level

1/ mean in the same column followed by the same letter(s) are not significantly different at P < 0.01 by Least Significant Difference (LSD)

The infection rate was monitored via the severity index (SI), in which the severity of leaf infection (as a percentage) was observed at 5, 7, and 9 DAI (Figure 1). As our results indicate that differences in resistance of Thai recommended and introduced varieties to Xoo were related to disease development over days after inoculation. Our results indicated that the disease resistance of the proposed and Thai recommended varieties varied in development over time. Disease severity typically began at lower levels and gradually increased over time. In the susceptible KDML105 variety, disease development was higher than that of the resistant varieties, such as IR62266, which expressed strong resistance to low severity percentages of all Xoo isolates. Particularly within the mixed isolate at 9 DAI (Figure 1D), KDML105 showed a high development of severity (85.8%) in comparison to IR62266 (35.5%). The BB2009-348 isolate (Figure 1B), among the three proposed varieties (IRBB5, IR62266, and IRBB21) expressed low percentages of severity at 9 DAI, at 28.1%, 29.9%, and 31.3%; respectively; which were in contrast to both the SPR2 (39.5%) and RD41 (51.4%). These findings indi-

cate that SPR2 can decrease Xoo infection rates just as those introduced varieties that are known to contain the BB resistance gene. As a result, the SPR2 was cross-pollinated with RD23 and IR60, and further developed under the Suphanburi Rice Research Center. Sombunjitt et al., 2017; reported that RD23 proved resistant to all Xoo test isolates, as well as carrying an allele found in the resistance line of Xa4. Although the Xa4 gene has been used for more than 30 years and has introgressed in several high yielding varieties throughout Asia, the widespread cultivation of varieties has led to the predominance of Xoo races capable of overcoming the Xa4 gene (Mew et al., 1992). Therefore, the continuation of major BB resistant genes, such as xa5, xa13, and Xa21 have become more appropriate for utilization in current breeding programs.

BB disease symptoms developed in all tested varieties and within the susceptible check varieties five-days post inoculation, however, the resistant plants exhibited lower disease progress than the susceptible varieties at the final data assessment 9 DAI (**Figure 1**). In earlier research, Iyer-Pascuzzi *et al.*, 2008; hypothesized that the difference in disease progression, due to the movement of bacteria within the plant after infection, is different between resistant and susceptible varieties. **Figure 2** depicts the phenotypes of the five Thai recommended varieties (SPR1, SPR2, SPR60, SPR90, and RD31), the three proposed resistant varieties (IRBB5, IRBB21, IR62266), and the two susceptible check varieties (RD41, KDML105). The infected leaves of the KDML105 varieties turned grayish and rolled up upon disease progression at 9 DAI, whereas the BB resistant varieties, particularly IR62266 and IRBB21, developed yellow lesions on the clipped surface, notably less than the margins of the two susceptible varieties. Adhikari and Mew, 1994; also reported that differences in *Xoo* resistance in rice were related to disease developments over time, which were was more rapid in the susceptible varieties.

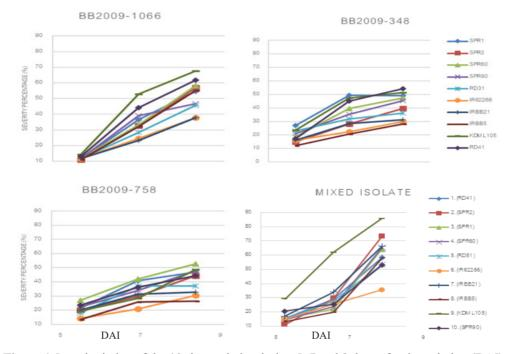


Figure 1 Severity index of the 10 rice varieties during 5, 7 and 9 days after inoculation (DAI) against BB2009-758 (A), BB2009-348 (B), BB2009-1066 (C) and Mixed isolated (D)

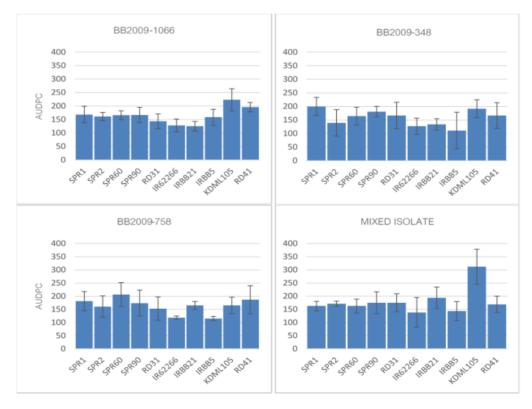


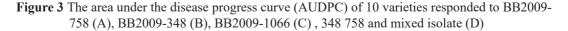
Figure 2 Phenotypes of the five Thai recommended varieties (SPR1, SPR2, SPR60, SPR90, RD31), three introduced resistant varieties (IRBB5, IRBB21, IR62266), and two susceptible check varieties (RD41, KDML105), after 9 DAI under the BB2009-1066 isolate

To understand disease progression, areas under the disease progress curve (AUDPC) were developed by plotting the severity index (%) over time (Figure 3). While the progression values of each variety varied slightly, lower disease progress was found mostly in the introduced varieties, the IR62266 variety in particular, in which the AUDPC value was below 138.46 in all isolates. Higher values were found in the two susceptible varieties, SPR1 in the BB2009-348 isolate, and SPR60 in the BB2009-758 isolate, at 199.52 and 206.59, respectively. These results indicated that the varieties containing the xa5 gene generated less disease development (Figure 3). Iver-Pascuzzi et al., 2008; demonstrated that a model of xa5-mediated recessive resistance was able to delay the movement of bacteria, resulting in the reduction of disease development. We determined this gene to be highly efficient in reducing disease infection at the initial growth stage.

IRBB21, which possesses the *Xa21* gene, exhibited significant disease progress similar to

that of the two susceptible checks, particularly with the mixed isolate, presenting an AUDPC value of up to 193.70. Normally, rice resistance genes are capable of expressing higher levels of disease resistance and higher AUDPC values only within the adult stage. In contrast, the Xa21-mediated resistance increased progressively in the susceptible varieties at the juvenile stage, to full resistance at the later adult stage. (Mazzola et al. 1994; Win et al. 2012). This explains why the IRBB21 variety lacks fully resistant capabilities within our study. However, future pyramiding of gene combinations with varied modes of action can produce durable and broad-spectrum resistance in future breeding programs (Pradhan et al., 2015). These finding is the reason why IRBB21 variety unable to fully resistance in this study. However, the pyramiding in the future of gene combination with IRBB21, where Xa21 contributes the largest portion of resistance will be most effective (Sabar et al., 2016)





According to Supakin, 2007; pathogen isolates from Northeastern Thailand possess the genetic diversity to increase the efficiency of BB resistance, and may be distributed to all parts of the region. Supakin reported that the IR62266 variety, with the highest BSR value of 0.75, was strong enough to enhance the BB resistance of the RD41. To further ensure the development of BB resistance, the F₂ population was derived from a cross between the RD41 and IR62266 varieties. Continuous distributions of LL were observed within the F₂ Population (Figure 4), where the average lesion lengths of the RD41 and IR62266 varieties were 7.1-8.0 and 1.1-2.0 cm, respectively; whereas most of the F₂ progenies were skewed toward susceptible. However,

determinations based on lesion length can cutoff the number of resistant and susceptible lines within the F₂ population at 124 and 438 lines, respectively. These segregation ratios fit well within the expected 1R:3S at $\chi^2 = 2.58$, P=0.11. The results further confirm that BB resistance in the IR62266 variety is governed by a single recessive gene. We may also note that the RD41 progenies carrying homozygous IR62266 alleles (*xa5/xa5*) exhibited a similar high resistance to that of the donor parent, the IR62266. We, therefore, determined that selection of the IR62266 as a donor parent for the RD41 will offer improved resistance to bacterial blight disease.

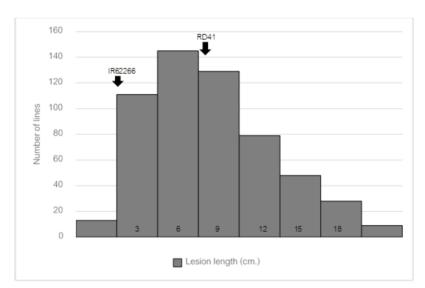


Figure 4. The distribution of lesion lengths after isolate infection of the BB2009-1066 in a sample containing 562 random individuals from the F_2 population, derived from a cross between the RD41 and IR62266. The average lesion lengths of the RD41 and IR62266 were 7.1-8.0 and 1.1-2.0 cm, respectively.

Conclusion

Our work herein has attempted to improve the progress of existing rice breeding programs against bacterial blight disease in Northeast Thailand. Among the varieties introduced, the IR62266 carrying the *xa5* gene presented the broadest spectrum of disease resistance though the accompanying isolates. We have therefore concluded that the RD41 variety bearing the resistant gene will provide effective resistance to BB disease, suitable for development, particularly in second rice production in Thailand's Northeast region.

Acknowledgements

The research herein was supported by The Plant Breeding Research Center for Sustainable Agriculture, Khon Kaen University, Khon Kaen, Thailand. Our gratitude is also extended to the Innovation and Technology Assistance Program (ITAP) for their generous scholarship presented to T. Soontornkarun.

References

- Adhikari, T.B., C. Cruz., Q. Zhang, R.J. Nelson, D.Z. Skinner, T.W. Mew, and J.E. Leach. 1995. Genetic diversity of Xanthomonas oryzae pv. oryzae in Asia. Appl. Environ. Microbiol. 61: 966–971.
- Ahn, S.W. 1994. International collaboration on breeding for resistance to rice blast.
- Bhasin, H., D. Bhatia, S. Raghuvanshi, J.S. Lore, G.K. Sahi, B. Kaur, Y. Vikal and K. Singh. 2012. New PCR-based sequence-tagged site marker for bacterial blight resistance gene Xa38 of rice. Mol. Breed. 30: 607– 611.
- Blair, M.W, and S.R. McCouch. 1997. Microsatellite and sequence-tagged site markers diagnostic for the rice bacterial blight resistance gene xa-5. Theor. Appl. Genet. 95: 174-184.
- Boonchuay, D., B. Anakkpon and V. Duangporn. 2014. Relationship of rice disease epicemics and climate change in irrigated area of Chai Nat and Nakhonsawan Province. P.135-158. Seminar of rice research center groups on upper and lower northern region, Chai Nat (Thailand).
- Chen, S., C.G. Xu, X.H. Lin, and Q. Zhang. 2001.

Improving bacterial blight resistance of '6087', an elite restorer line of hybrid rice, by molecular marker assisted selection. Plant Breed. 120: 133-137.

- Chen, S., X. Liu, L. Zeng, D. Ouyang, J. Yang, and X. Zhu. 2011. Genetic analysis and molecular mapping of a novel recessive gene xa34(t) for resistance against Xanthomonas oryzae pv. oryzae. Theor. Appl. Genet. 122: 1331-1338.
- Gomez, K.A, and A.A. Gomez. 1984. Statistical procedures for agricultural research. 2nd ed. John Wiley and Sons, New York.
- Hutin, M., F. Sabot, A. Ghesquiere, R. Koebnik, and B. Szurek. 2015. A knowledge-based molecular screen uncovers a broad-spectrum OsSWEET14 resistance allele to bacterial blight from wild rice. Plant j. 84: 694-703.
- International Rice Research Institute (IRRI). 2002. Standard Evaluation System for Rice. International Rice Research Institute. Los Banos, Philippine.
- International Rice Research Institute (IRRI). 2013. Standard evaluation system for rice. 5th ed. International Rice Research Institute, P.O. Box 933, Manila, The Philippines.
- Iyer-Pascuzzi, A.S., H. Jiang, L. Huang, and S.R. McCouch. 2008. Genetic and functional characterization of the rice bacterial blight disease resistance gene xa5. Phytopathol. 98: 289-295.
- Kauffman. H.E., A.P.D. Reddy, S.P.V. Ksiek, and S.D. Marca. 1973. An improved technique for evaluating resistance of race varieties to Xanthomonas oryzae. Plant Dis Rep. 57: 537-541.
- Khush, G.S., E, Bacalango, and T. Ogauwa. 1990. A new gene for resistance to bacterial from O. longistaminata. Rice Genet. Newsl. 7: 121–122.
- Khush, G.S, D.J. MacKill, and G.S. Sidhu. 1989. Breeding rice for resistance to bacterial blight. In Baterial blight of rice, Proc. Int. Worshop Bacterial Blight Rice. IRRI. Manila, The Philippines.
- Kim, S.M., J.P. Suh, Y. Qin, T.H. Noh, R.F. Reinke, and K.K. Jena. 2015. Identification and fine-mapping of a new resistance gene, Xa40, conferring resistance to bacterial blight races in rice (Oryza sativa L.) Theor. Appl. Genet. 128: 1933–1943.
- Limpinuntana, V., A. Patanothai, T. Charoenwatana, G. Conway, M. Seetisarn, and K. Re-

rkasem. 1982. An Agroecosystem Analysis of Northeast Thailand. Khon Kaen, Thailand: KKU-Ford Cropping Systems Project, Khon Kaen University.

- Liu, Q., M. Yuan., Y. Zhou., X. Li., J. Xiao, and S. Wang. 2011. A paralog of the MtN3/saliva family recessively confers race-specific resistance to Xanthomonas oryzae in rice. Plant Cell Environ. 34: 1958–1969.
- Madden, L.V., G. Hughes, and V.D. Bosch. 2007. The Study of Plant Disease Epidemics. American Phytopathology Society, St. Paul., Minnesota, USA.
- Mazzola, M., J.E. Leach, R. Nelson, and F.F. White. 1994. Analysis of the interaction between Xanthomonas oryzae pv. oryzae and the rice cultivars IR24 and IRBB21. Phytopathol. 84: 392-397.
- Mew, T.W. 1987. Current status and future prospects of research on bacterial blight of rice. Phytopathol. 25: 359–382.
- Mew, T.W., C.M. Vera Cruz, and E.S. Medalla. 1992 Changes in race frequency of Xanthomonas oryzae pv. oryzae in response to the planting of rice cultivars in the Philippines. Plant Dis. 76:1029–1032.
- Niño-Liu, D.O., L. Darnielle, and A.J. Bogdanove. 2006. Xanthomonas oryzae pathovars: model pathogens of a model crop. Mol. Plant Pathol. 7: 303-324.
- Noh, T. H., D. K. Lee, J. C. Park, H. K. Shim., M. Y. Choi, and M. H. Kang. 2007. Effect of bacterial leaf blight occurrence on rice yield and grain quality in different rice growth stage. Res. Plant Dis. 13: 20–23.
- Office of Agricultural Economics. 2016. Rice production. http://www.oae.go.th/. Accessed Sep. 14, 2019.
- Ou, S.H. 1985. Rice Diseases. 2nd ed. Commonwealth. Mycological Institute. Kew, Surrey, England.
- Pattawatang, P. 2005. Mapping of quantitative trait loci controlling bacterial blight resistance in rice. M.S. Thesis, Kasetsart University. Thailand.
- Prasad, R., S. S. Yasbir, and K. Dinesh. 2017. Current status, Challenges, and Opportunities in Rice Production. Rice production Worldwide.
- Pradhan, S.K, N.K. Deepak, M. Sounya, B. Lambodar, B.R. Saumya, P. Elssa, L. Srikanta, and A. Annamalai. 2015. Pyramiding of three bacterial blight resistance genes for broad-spectrum resistance in deepwater

rice variety, Jalmagna. Rice. 8: 19

- Rao, K.K., M. Lakshminarasu, and K.K. Jena. 2002. DNA markers and marker-assisted breeding for durable resistance to bacterial blight disease in rice. Biotechnol Adv. 20: 33–47.
- Rice Thailand. 2016. Rice Knowledge Bank. http:// www.brrd.in.th/rkb/varieties. Accessed Aug. 11, 2019.
- Ronald, P.C. 1997. The molecular basis of disease resistance in rice. Plant Mol. Biol. 35: 179-186.
- Saengchai, S. 2009. Identification and geographical distribution of bacterial leaf blight isolates (Xanthomonas oryzae pv. Oryzae) and Tagging resistance gene in a landrace rice cv. Chiang Rung (Oryza sativa L.). M.S. Thesis, Kasetsart University. Thailand.
- Sombunjitt, S., S. Tanee, K. Chatuporn, and H. Vipa. 2017. Searching for and analysis of bacterial blight resistance genes from Thailand rice germplasm. ANRES. 65: 365-375.
- Supakin, S. 2007. DNA fingerprint for pathotype screening of Xanthomonas oryzae pv. Oryzae causing bacterial leaf blight of rice. M.S. Thesis, Chulalongkorn University. Thailand.
- Thomas, F. and A. Dobermann. 2002. Rice in the Global Food Supply. Better crops international.
- Tuyet, L. C. and D.C. Patrick. 2018. Sustainable Development of Rice and Water Resources in Mainland Southeast Asia and Mekong River Basin.
- Verdier, V., C.V. Cruz, and J.E. Leach. 2012. Controlling rice bacterial blight in Africa: needs and prospects. J. Biotechnol. 159: 320–328.
- Win, M.K. 2013. Identification of Non-Aged-Related Broad Spectrum Resistance and Marker Assisted Introgression of Multiple Genes for the Improvement of Bacterial leaf blight. M.S. Thesis, Kasetsart University. Thailand.
- Zhang, F., D.L. Zhuo, F. Zhang, L.Y. Huang, W.S. Wang, J.L. Xu, C. Vera Cruz, Z. Li, and Y.L. Zhou. 2015. Xa39, a novel dominant gene conferring broad-spectrum resistance to Xanthomonas oryzae pv. oryzae in rice. Plant Pathol. 64: 568–575.